READ IT



from Luke 2:41-52

Jesus is lost, then found in God's house.

Ask each other what you remember about:

- Jesus
- Passover
- Mary
- Joseph
- Temple
- Teachers

This is the only story in the Bible about Jesus when he was a child. It appears only in the Gospel of Luke.

Read the whole story together in the Bible!

Spark Story Bible pages 230-233

Spark Bible pages 1131-1132

Family Prayer

Thank you, God, for our church. Thank you for everything we learn about you and about Jesus. Be with everyone who works at our church and everyone who worships you there. In Jesus' name we pray... AMEN.

TALK ABOUT IT

Family Conversations

- **1** What do you like best about church? What do you like the least?
- 2 If you were going to teach a class at church, what would you teach?
- **3** What special celebrations do you like sharing with family and friends?
- Take some time to review your family's safety
- **4** plan(s) for when you become separated. What should the children do? What will the adults do? What is your family's plan for scary situations when you are unable to find each other?

🔊 Eye Spark

Do you know any twelve-year-olds? When you see them, remember that's how old Jesus was in this story.

Ear Spark

Listen to the sounds and noises at church. Think about what Jesus might have heard when he was in God's house as a child.

Classroom, The Boy at the Temple Family Page. Spark[™] Sunday School © 2009 Augsburg Fortress. All rights reserved. May be reproduced for local use provided every copy carries this notice.



For families to do together

Play "Scenarios" next time you're in the car. Take turns giving each other "scenarios" in which you are lost or separated from the group. Test each other to see if you all know the correct safety measures for a variety of situations.

For younger kids

Make a special gift like a picture, cookies, or a thank you note for those who teach you at church.

For older kids

Jesus' family traveled to Jerusalem to celebrate the Passover. Research the Passover celebration then and now. What resources are available online? At your local library? At a local synagogue?




The Boy at the Temple



Mary and Joseph were frantic!

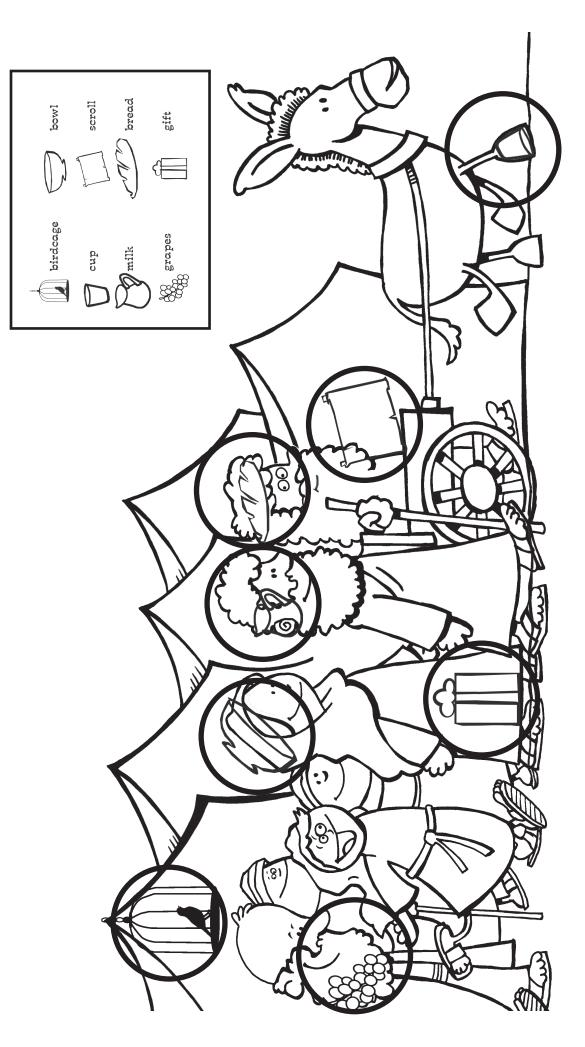
Pick Up the Pieces

Mary and Joseph dropped several things as they travelled. Can you help them? Find and circle a cup, a bowl, a scroll, a loaf of bread, a bird in a cage, a gift, grapes and a jug of milk. Then, color the picture!




Pick Up the Pieces Solution

Mary and Joseph dropped several things as they travelled. Can you help them? Find and circle a cup, a bowl, a scroll, a loaf of bread, a bird in a cage, a gift, grapes and a jug of milk. Then, color the picture!



Have You Seen the Son of God?

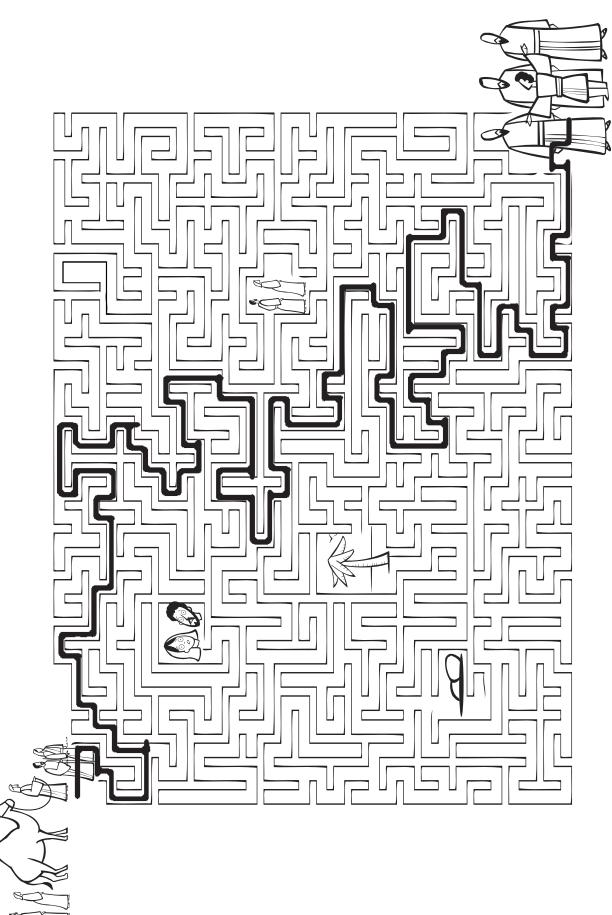
Joseph and Mary just realized that the boy Jesus is not with them! The last place they saw him was at the temple in Jerusalem. Help them find their way back to him.



Grades 3-4, The Boy at the Temple Activity Page. Spark^{IM} Sunday School © 2009 Augsburg Fortress. All rights reserved. May be reproduced for local use only.

Have You Seen the Son of God? Solution

Joseph and Mary just realized that the boy Jesus is not with them! The last place they saw him was at the temple in Jerusalem. Help them find their way back to him.



Grades 3.4, The Boy at the Temple Activity Page Solution. SparkTM Sunday School @ 2009 Augsburg Fortress. All rights reserved. May be reproduced for local use only.

Math Messages

Jesus impressed the teachers with his amazing knowledge. Use your math skills to solve this puzzle! Solve each math problem to find a number that matches with a letter below. When you finish the puzzle, you will be able to read Jesus' words to his parents.

9÷3	6 - 5	2+0					6	
3 x 1	4 + 5	12-6	10-1		>	< >		
1+1	5 x 3	8÷2					~	
5+2	3 x 3	2+3	12÷2	2 x 4	0+1	2 x 5	6+7	5
7 x 2	8+7	7-1						
5+6	2+7							
-								_
_								_
-					×		2	

Grades 5-6, The Boy at the Temple Activity Page. SparkTM Sunday School © 2009 Augsburg Fortress. All rights reserved. May be reproduced for local use only.

Math Messages Solution

Jesus impressed the teachers with his amazing knowledge. Use your math skills to solve this puzzle! Solve each math problem to find a number that matches with a letter below. When you finish the puzzle, you will be able to read Jesus' words to his parents.

TH CC) D E											
							>	<			%	
		for			r	ne	?					
				Se	ear	rchin	g					_
	_	why	/		W	rere			>	/00		-
5	+6	2+7										
	11 5 + 6	9 2+7										
7	′ x 2	15 8+7	7 - 1									
7												
		⁷ 3 x 3	5 2 + 3			<u> </u>	0	+1	2 x 5		+7	<u> </u>
7	7	9		6		88		1	10	1	13	12
	2 +1	15 5 x 3	4 8÷2									
		4 + 5	12-6		- 1							·
	3	9	6	9								
)÷3	6 - 5	2+0									
	3	1	2							•		

Grades 5-6, The Boy at the Temple Activity Page Solution. SparkTM Sunday School © 2009 Augsburg Fortress. All rights reserved. May be reproduced for local use only.